photomultiplier HV base HV3020AP series data sheet

1 description

The HV3020AP is a compact photomultiplier HV Base operating from a low voltage supply (+5 to +15 V). It incorporates a positive HV supply and an active MOSFET voltage divider. The HV Base is intended for use with all 11-stage, 30 mm hardpin photomultipliers for applications requiring up to +2000 volts and ac coupling.

The unit is housed in a screened cylindrical metal enclosure of the same diameter as the photomultiplier (30 mm). Threaded mounting bushes are provided. The signal is accessible via a 0.5 m length of shielded RG174U cable and is ac coupled.

The photomultiplier operating voltage is set by using any one of three programming options as shown in section 8. The cathode is at ground potential in the HV3020AP but for applications requiring grounded anode operation, a negative polarity version is available, which is the HV3020AN series.

2 applications

The HV3020AP is designed for use in the following operating modes:

- pulsed light
- photon counting

3 features

- compact
- no high voltage cables
- low noise
- linearity limited only by photomultiplier performance
- low power consumption

4 specifications

supply voltage	V	+5		+15
control voltage	V	+0.1		+2.0
output high voltage	V	+100		+2000
output (anode) current	μΑ			200*
supply current at +5 V;				
for anode current = 0 μA	mA		70	
for anode current = 100 μA	mA		150	
supply current at +12 V:				
for anode current = 0 μA	mA		40	
for anode current = 100 μA	mA		60	
line regulation	%/V			0.01
anode load regulation:				
for anode current 0 - 100 µA	%			0.01
temperature coefficient	%/°C			0.02
switch-on time (10 - 90%)	S		0.2	
switch-off time (90 - 10%)	S		2	
anode ripple:				
for anode load = 10 k Ω 22pF	mV(p-p)		2	
weight	g		60	

^{*}Subject to photomultiplier limit

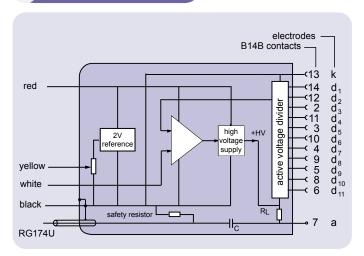




5 ratings

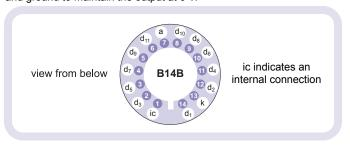
supply voltage control voltage	V	4.5 0	18 3
temperature (operating): at 93% RH, non-condensing	°C	-40	60

6 schematic diagram



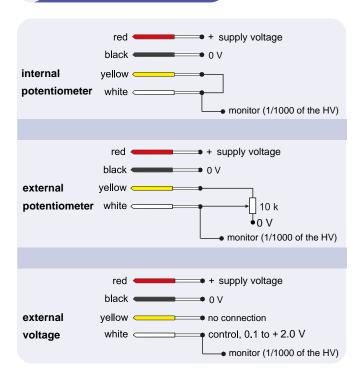
7 voltage distribution

The photomultiplier pin configuration for this HV base is given below. The voltage distribution for an applied HV of V volts is shown in the table. Note that an anode load resistor (R $_{L}$) of 100 K Ω is included. A 10 M Ω safety resistor and capacitor, C, are connected between anode and ground to maintain the output at 0 V.



2/13 V	1/13 V	 1/13 V	1/13 V

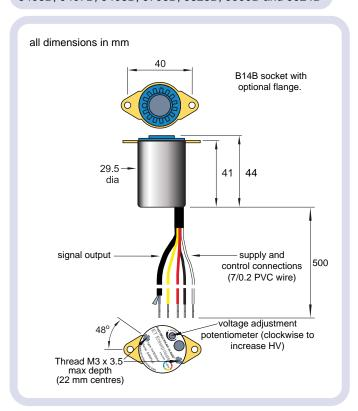
8 programming options



g dimensions and photomultiplier options

The HV 3020AP series HV base can be used with the following photomultipliers:

9107B, 9108B, 9124B, 9125B, 9128B, 9129B, 9130/100B, 9130/350B, 9131/100B, 9136B, 9142B, 9143B, 9442B, 9406B, 9407B, 9408B, 9798B, 9828B, 9900B and 9924B



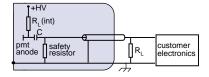
10 linearity

Linearity performance is dependent on the particular photomultiplier being used with the HV Base. It is measured as the % deviation in either peak pulse current, or average current, depending on the mode of operation.

Please refer to the corresponding photomultiplier data sheet for further information.

11 output configuration

The photomultiplier anode is internally ac coupled to ground via a 10 $\text{M}\Omega$ safety resistor. An internal load resistor, $\,\text{R}_{\text{L}}$ (int),of 100 $\,\text{K}\Omega$ is also provided. An external load resistor, $\,\text{R}_{\text{L}}$, can be added if required.



C = internal coupling capacitor R_L (int) = internal load resistor

R_L = external load resistor (optional)

12 ordering information

item	ordering code
without flange	HV3020AP
with flange	HV3020APF

13 warning

High voltages generated by these products present an electrical shock hazard and appropriate precautions must be taken.

Installation must be by qualified personnel.

All units are despatched with the internal potentiometer set to zero.

Do not operate outside the quoted ratings of the HV3020AP or those of the photomultiplier. This may result in loss of performance, permanent damage, or both.

ET Enterprises Limited

45 Riverside Way Uxbridge UB8 2YF United Kingdom

tel: +44 (0) 1895 200880 fax: +44 (0) 1895 270873 e-mail: sales@et-enterprises.com web site: www.et-enterprises.com

ADIT Electron Tubes

300 Crane Street Sweetwater TX 79556 USA tel: (325) 235 1418 toll free: (800) 399 4557 fax: (325) 235 2872 e-mail: sales@electrontubes.com

web site: www.electrontubes.com

an ISO 9001 and ISO 14001 registered company

The company reserves the right to modify these designs and specifications without notice. Developmental devices are intended for evaluation and no obligation is assumed for future manufacture. While every effort is made to ensure accuracy of published information the company cannot be held responsible for errors or consequences arising therefrom.

